

Manage people, not spreadsheets

"We used an Excel spreadsheet to manage our resources, which took a lot of time and didn't give us the ability to forecast out very far. It was really cumbersome, it took longer to do, and you're not working with a live document all the time. If something changes, the spreadsheet has to be updated. If you're remote, it becomes difficult."

Daniel Barry, VP of Operations @ Schimenti

BENEFITS



 \checkmark

 \checkmark

SPREADSHEETS

 \checkmark

Collaborate with the rest of the organization on the cloud

SOC 2 Type 2 certified

Built specifically for contractors





X

 \checkmark

Visibility into your entire workforce, what jobs they're on today, and where they'll be next



Built-in forecasting charts that show you workforce capacity vs. demand and workforce utilization rates

Avoid the precon crunch and know roles to hire for and when

Tracking pursuit projects and penciling in the best team, even before winning the bid






X

×

Mobile Application for iOS and Android



White glove customer service

"Bridgit Bench checked all the boxes for me and what I needed. Extremely intuitive. Customer service was excellent and didn't feel I was getting the high pressure sales pitch. The folks I worked with seemed genuinely interested in solving a problem, not selling software. I only wish I had the software writing acumen to develop this first!!!"

Chris Lang, VP of Operations @ Fisher





 \checkmark

SPREADSHEETS

Regular check-ins to fine tune your workforce planning and ensure you're getting the most out of the platform





On-demand training resources and support



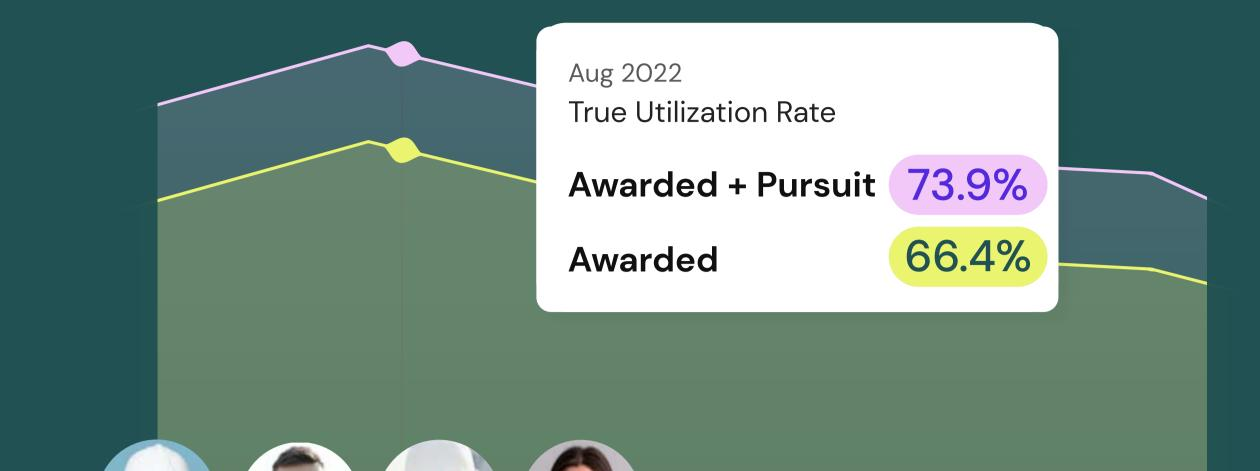


Dedicated implementation specialists for easy onboarding

Dedicated integrations specialist for custom integrations







Get intelligent insights into your people and projects

"Overall, Bridgit is a huge upgrade from our Excel resource tracking spreadsheets. It is easy to use, and the mobile application makes it easy to see project information and people assignments on the go. The Gantt chart is also a great visual tool to help understand where resources are deployed and for how long."

Brian Harry, Project Executive @ Russell





SPREADSHEETS

Reduce the chance of cost overruns by tracking your team's bench cost

See how far (in miles/KM) your team members live from your projects





×

×

Ability to template roles for different projects, instead of adding them one by one

See the availability and key info of your people to help you place someone on a role

Smart role suggestions based on project history help you pick the best person for the job

Forecast staffing needs for future project bids

Run scenarios with project bids to see





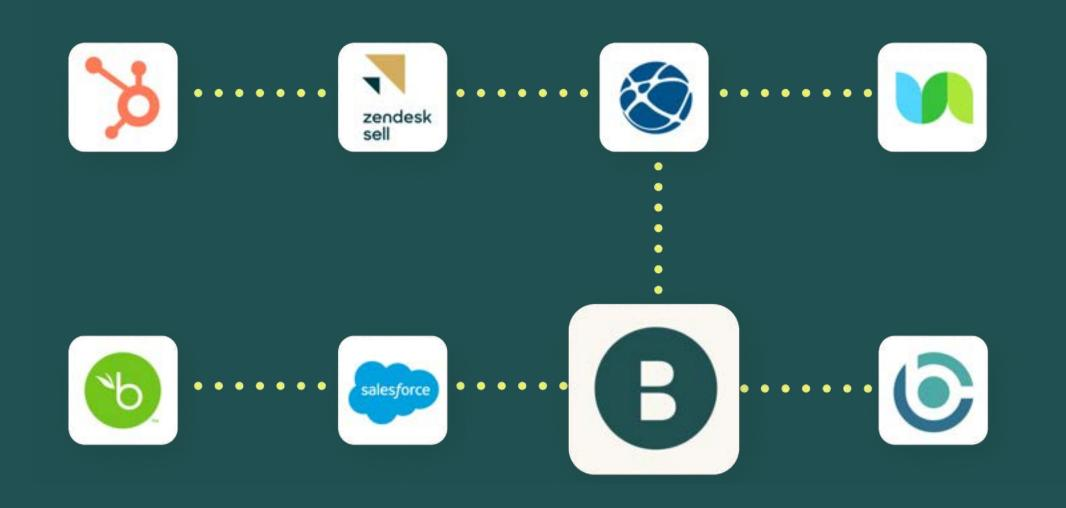






how they impact your workforce





Reduce data errors by connecting your entire tech stack

"[The old process] was probably my biggest complaint. Our software stack is mostly siloed information, which also leads to double, triple, sometimes quadruple data input."

Scott Kramer, President & CEO @ Spartan

INTEGRATIONS



SPREADSHEETS













Hubspot CRM















 \checkmark

